Bulletin VMAP-15



# Modular Air Package





## Modular Air Package

### **General Description**

The Versa Modular Air Package is a compact air management system, that will provide a full range of pneumatic accessories and functions to meet the needs of most control systems in the actuator control industry. Major components are shutoff and check valves, filter/regulators, speed controls and directional control valves.

### **Design Benefits**

Versa's VMAP simplifies the design process by combining all the components of a common circuit, into one integrated assembly. Whether a standard shutoff circuit or an intricate control system, VMAP has the features to meet the requirements of any control project. VMAP will reduce engineering, components, vendors, costs, weight and save time.

**TROUBLE FREE.** Designed with integral assembly flanges combined with all O ring interface sealing and standard fasteners. Long leak free service life is accomplished. No custom or flat gaskets to leak or brackets to fail.

**EFFICIENCY. VMAP's** modular design effectively groups common automation and controls components together in user approved groupings to combine features and reduce size and weight.

**TECHNOLOGY.** Utilizing the latest in computer aided design and finite element software. Flow is maximized yielding the highest flow in the smallest of packages.

**CUSTOM CIRCUITRY** is

achieved through modular design by simply combining various components to create the desired circuit

**RELIABILITY.** The reliability of the Versa V-316 Series combined with industry approved materials yields a proven product. SIL (Safety Integral Levels) exceeding most application requirements.



**PROVEN.** VMAP is based on Versa's field proven V-316 Series product. Over 30 years of acceptance in providing bubble tight sealing though Versa's packed plunger technology.

> FLEXIBILITY. Many standard and custom circuits are easily created using the VMAP modular concept.

**INNOVATIVE.** Through the use of investment casting technology main components are integrated saving space while reducing potential leakage points.

#### **ENGINEERING BENEFITS**

- Standard or custom circuits available utilizing VMAP's modular components.
- Convenience of one purchase order and one vendor.
- No need for developing bill of materials for fittings, tubing and bracketing.
- No need for designing complete layout of many different system components.
- No need for designing brackets for many individual components.

#### FIELD BENEFITS

- Reparability ease; by removing a few screws and the various modules can by disassembled and inspected, no tubing or fittings to remove.
- Field configurability of function after installation; add more valves as the requirements of the process change.
- 10 year warranty



VMAP and Panel shown at scale

#### **INSTALLATION BENEFITS**

- Reducing fittings, tubing and related labor costs
- Reduction in size and weight
- One component to mount.

### **Current Technology**




## VMAP will reduce engineering, costs,

## **Modular Air Package**



### **Product Benefits**

The primary product goal is that VMAP is designed for long trouble free service life. All components are 316 stainless steel. A proven corrosive free material in the harshest of environments. All components are assembled utilizing a Versa designed common assembly flange with 'O' ring sealing. The 'O' ring sealing is superior to flat gaskets or threaded ports. The integral flanges offer an extremely durable, flexible and modular system allowing for a leak free installation, easy field maintenance and the ability for field convertibility



## components, vendors, weight and time!



## **Modular Air Package**

### **Typical Actuator Control Circuits**

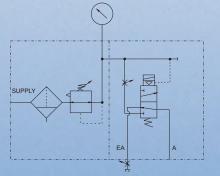
#### **Single Acting Actuator**

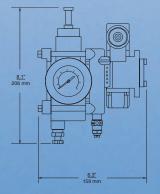
Complete with regulator, filter, gauge, 3-Way solenoid valve and speed controls.

#### Double Acting Actuator Electrical Shut Down Function

Complete with manual shutoff, regulator, filter, gauge, 4-Way solenoid valve, speed controls and pilot solenoid shutoff valve.







### **Bill of Materials**

#### **Part Number**

MSO2-3-3-316-VA

ARFA-3112-316-GAG-VAB

VSG-3321-316-BC3-SC-VA-XX-D024


#### Description

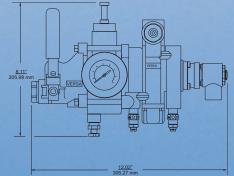
access only

-Shutoff Module, Supply

Air Prep Module,Regulator, Filter, Gauge

Control Valve Module, 3-Way Solenoid with Speed Controls





### **Bill of Materials**

#### Part Number

MSO2-3-316-VA

ARFA-3112-316-GAG-VA

VSG-4322-316-BC3-VAA-XX-D024

E5SM-3011-34-316-VA-XX-D024

#### Description

Shutoff Module, Shutoff manual valve

Air Prep Module, Regulator, Filter, Gauge

Control Valve Module, 4-Way Solenoid with Speed Controls

Pilot Solenoid Module, 3-Way Solenoid

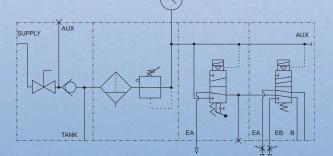
## Modular Air Package Typical Actuator Control Circuits

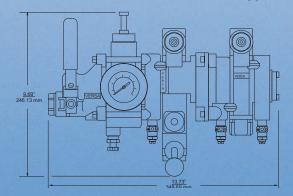


#### Double Acting Actuator with Manual Latching

Complete with manual shutoff, check valve, regulator, filter, gauge, 4-Way solenoids valve, speed controls, and solenoid shutoff valve with latching reset.







#### **Bill of Materials**

#### Part Number

MSO2-3-316-VA-CK

ARFA-3112-316-GAG-VA

VAG-3321-316-181D-VAS-XX-D024

VSG-4322-316-BC3-VA-XX-D024

#### Description

Shutoff Module, Shutoff manual valve with Check Valve and Auxiliary port

Air Prep Module, Regulator, Filter, Gauge

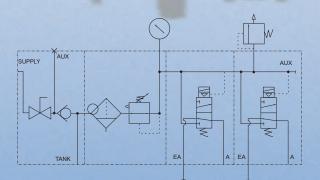
Control Valve Module, 3-Way Solenoid, Manual Latching Reset with control valve shutoff adapter kit

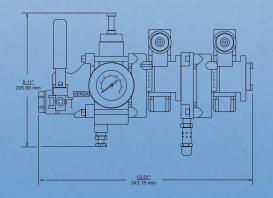
Control Valve Module,4-Way Solenoid with Speed Controls

**Dual Single Acting Actuators** 

(or one single acting actuator with redundancy) Complete with manual shutoff, check valve, regulator, filter, gauge, two 3-Way solenoid valves, and relief valve.







### **Bill of Materials**

#### Part Number

MSO2-3-316-VA-CK

ARFA-3112-316-GAG-VA

VSG-3321-316-VAP-XX-D024

VSG-3321-316-VA-XX-D024

RV-3-316-120

#### Description

Shutoff Module, Shutoff manual valve with Check Valve

Air Prep Module, Regulator, Filter, Gauge

Control Valve Module, 3-Way Solenoid with multi station adapter kit

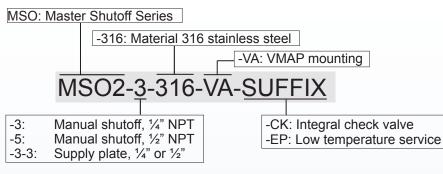
Control Valve Module, 3-Way solenoid

Pressure Relief Valve 120 psi set



## Shutoff Module





#### Shutoff Module Specifications

Description:		Shutoff valve	Shutoff valve with check	Supply plate	
Size:		1⁄4" or 1⁄2"	¼" or ½"	1⁄4" or 1⁄2"	
Valve Function:		2-Way, manual	2-Way, manual with check valve	n/a	
Pressure*:		0 to 290 psi	0 to 290 psi	n/a	
Port Size,					
Inlet,	1⁄4":	¼" npt	¼" npt	n/a	
	1⁄2":	1⁄2" npt	1⁄2" npt	n/a	
Tank,	1⁄4":	1⁄2" npt**	1⁄2" npt	n/a	
	1⁄2":	1⁄2" npt**	1⁄2" npt	n/a	
Aux	1⁄4":	¼" npt**	¼" npt**	n/a	
	1⁄2":	¼" npt**	¼" npt**	n/a	
Temperature:		-20°F to 180°F (-29°C to 82°C) -55°F to 180°F (-48°C to 82°C) with low temperature option (-EP)			
Material, Body:		316 Stainless Steel			
Seals:		Viton			
		Ethylene Propylene seal on low temperature (-EP)			

\*Pressure rating for Inlet station only. Ultimate system pressure based on down stream components. For higher pressures consult factory. \*\* Supplied with plug.

## **Air Prep Module**





-20°F to 180°F (-29°C to 82°C) -55°F to 180° F (-48°C to 82°C) with low temperature option (-F)

n manual drain

el, glycerin filled

Material, Body:	316 Stainless Steel
Seals:	Viton
Filter:	25 micron supplied with
Gauge:	Optional. Stainless stee

Temperature:

\* Kits available for non-Versa supplied regulator sets
\*\*Pressure rating for Air Preparation station only. Ultimate system pressure based on down stream components. For other outlet pressures and more air prep options please see AR Series literature.

Air Prep Module



## **Control Valve Module**



Control Valve Module VA type s	Actuator Type* SG: Single Solenoid spring return* -316: Material 316 stainless steel VSG-3321-316-VA-	-XX: Hazardous Location, NEMA 7 & 9 -XN: (d) Flameproof, ATEX -XNW: (d) Flameproof, with Junction box, ATEX -XMA: (m) Encapsulated, (e) Increased Safety, ATEX -XIF: (ia) Intrinsic Safe, ATEX -XX-SUFFIX-Voltage Bleed Controls: Exhaust -BC3: ¼" NPT Thread -BC5: ½" NPT Thread -DE3: ¼" NPT Thread -DE3: ½" NPT Thread
*Series V-316 Bulletin Description: Function:	-VAP: Multi station adapter Kit -VAS: Control valve shutoff adapter Kit Control Valves Module Specifications Solenoid control valve 3 or 4-Way	-SC: Integral inlet Speed Control
Port Size: Pressure*: Flow**:	<ul> <li>1/4" or 1/2" npt (cylinder &amp; exhaust)</li> <li>40 to 175 psi (range for Solenoid Spring return valve with hazardous location rating*)</li> <li>1/4" 3-Way VMAP Body 1.9</li> <li>1/4" 4-Way VMAP Body 1.8</li> </ul>	-VB: Brackets. optional mounting
Temperature: Material, Body:	<ul> <li>1/4" 4-Way VMAP Body 1.8</li> <li>1/2" 4-Way VMAP Body 4.8</li> <li>-20°F to 180°F (-29°C to 82°C)</li> <li>-55°F to 180°F (-48°C to 82°C) with low temperature option (-EP)</li> <li>316 Stainless Steel</li> </ul>	Pressure relief valve (consult factory for availability)
*Pressure rating depend literature.	Viton Ethylene Propylene seal on low temperature (-EP) lent on solenoid option selection. For options and pressures please see V-316 Series station only. Ultimate system flow based on complete system components.	Stainless Steel Tag PN: P-2002-16-NV28A -EP: Low temperature Option

## **Pilot Solenoid Shutoff Module**

Pilot Solenoid Shutoff Module

	E5 Series -316:	Material 316 stainless steel			
line and the second second	E5SM-3	3011-34-316-VA-XX-Votlage			
	Body: 3-Way, normally cl	losed, direct acting See Control Valve Module above			
	Pilot Solenoid shutoff Module Specification				
rpe valve	Description:	Solenoid Valve For use as pilot shutoff valve			
E5SM Shown	Function:	3-Way Normally Closed			
	Pressure:	150 psi			
	Temperature:	-20°F to 180° F (-29°C to 82°C) -55°F to 180° F (-48°C to 82°C) with low temperature option (-EP)			
	Material, Body:	316 Stainless Steel			
	Seals:	Viton Ethylene Propylene seal on low temperature (-EP)			

\*Pressure rating dependent on solenoid option selection. For options and pressures please see E Series literature. \*\*Flow ratings for valve station only. Ultimate system flow based on complete system components.

Versa has been Supplying the oil and gas industry with pneumatic and hydraulic components for over 50 years. We have built a reputation for quality that is unsurpassed in the market for high performance solenoids, pneumatic relays, resets and pilot valves

### WARNINGS REGARDING THE DESIGN APPLICATION, INSTALLATION AND SERVICE OF VERSA PRODUCTS

The warnings below must be read and reviewed before designing a system utilizing, installing, servicing, or removing a Versa product. Improper use, installation or servicing of a Versa product could create a hazard to personnel and property.

#### DESIGN APPLICATION WARNINGS

Versa products are intended for use where compressed air or industrial hydraulic fluids are present. For use with media other than specified or for non-industrial applications or other applications not within published specifications, consult Versa.

Versa products are not inherently dangerous. They are only a component of a larger system. The system in which a Versa product is used must include adequate safeguards to prevent injury or damage in the event of system or product failure, whether this failure be of switches, regulators, cylinders, valves or any other system component. System designers must provide adequate warnings for each system in which a Versa product is utilized. These warnings, including those set forth herein, should be provided by the designer to those who will come in contact with the system. Where questions exist regarding the applicability of a Versa product to a given use, inquiries should be addressed directly to the manufacturer. Confirmation should be obtained directly from the manufacturer regarding any questioned application prior to proceeding.

#### INSTALLATION, OPERATION AND SERVICE WARNINGS

Do not install or service any Versa product on a system or machine without first depressurizing the system and turning off any air, fluid, or electricity to the system or machine. All applicable electrical, mechanical, and safety codes, as well as applicable governmental regulations and laws must be complied with when installing or servicing a Versa product.

Versa products should only be installed or serviced by qualified, knowledgeable personnel who understand how these specific products are to be installed and operated. The individual must be familiar with the particular specifications, including specifications for temperature, pressure, lubrication, environment and filtration for the Versa product which is being installed or serviced. Specifications may be obtained upon request directly from Versa. If damages should occur to a Versa product, do not Operate the system containing the Versa product. Consult Versa for technical information.

#### LIMITED WARRANTY DISCLAIMER AND LIMITATION OF REMEDIES

Versa's VMAP Series products are warranted to be free from defective material and workmanship for a period of three years from the date of manufacture, provided said VMAP Series products are used in accordance with Versa specifications. Versa's liability pursuant to that warranty is limited to the replacement of the Versa product proved to be provided the defective allegedly defective product is returned to Versa or its authorized distributor. Versa provides no other warranties, expressed or implied, except as stated above. There are no implied warranties of merchantability or fitness for a particular purpose. Versa's liability for breach of warranty as herein stated is the only and exclusive remedy and in no event shall Versa be responsible or liable for incidental or consequential damages.

Versa Products Company, Inc. 22 Spring Valley Road Paramus, New Jersey 07652 USA Phone: 201843-2400 Fax: 201-843-2931 Versa BV Prins Willem Alexanderlaan 1429 7321 GB Apeldoorn The Netherlands Phone: 01131-55-386-1900 Fax: 01131-55-386-1909



www.versa-valves.com e-mail: sales@versa-valves.com